

Economic Snapshot

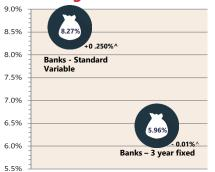
May 2023

trituy CUC3
^ percentage change from previous quarter
* Based on ABS CPI released 26 April 2023
* Based on ANZ-Roy Morgan Australian Consumer Confidence released 6 June 2023
*** Based on NAB Monthly Business Survey released 17 June 2023
Date of Publication figures based on those available at 22 June 2023

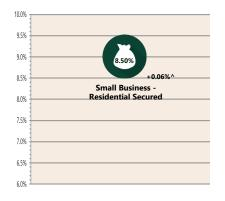
Cash Rates



Housing Loan Lending Rates Indicator



Business Loan Lending Rates Indicator



Interest Rates

Westpac - Melbourne

Institute

110

105

100

95

90

85

80

75 70

-Vah



95

90

85

80

75

May-

79.0

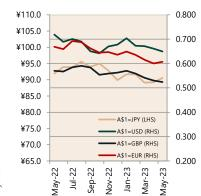
2023

May-

84.10

Aug-2022





NAB Business ---Confidence Index* 25.0 20.0 15.0 10.0 5.0 2022 2022 -2023 2023 -guy Feb-

-201

Vay-

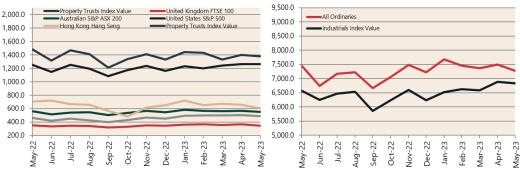
Share Prices and Indices

2023

-eb-

Vov-2022

Aug-2022



2022

-70V

2023

Mav-

May

Mar-2023

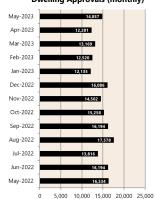
-ep-

ANZ-Roy Morgan Australian

Consumer Confidence**

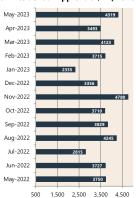
Private Sector Dwelling Approvals

Dwelling Approvals (monthly)



Non-Residential Approvals \$m (monthly)

Dwelling Investment \$m (quarterly)





Mar-2022 30,000 15,000 20,000 25,000

N.B. This data is compiled using publicly available publications which are produced in arrears to the current month.

The information provided within this research report should be regarded solely as a general guide. We believe that the information herein is accurate however no warranty of accuracy or reliability is given in relation to any advice or information contained in this publication and nor any responsibility for any loss or damage whatsoever arising in any way for any representation, act or omission, whether expressed or implied (including responsibility to any person or entity by reason of negligence) is accepted by Preston Rowe Paterson Australasia Pty Ltd or any of its associated offices or any officer, agent or employee of Preston Rowe Paterson Australasia Pty Ltd.