

Economic Snapshot

March 2024

^ percentage change from previous quarter *Based on ANZ-Roy Morgan Australian Consumer Confidence released 24 April 2024 *Based on ANB Monthly Business Survey released 10 April 2024 *Based on NAB Monthly Business Survey released 10 April 2024 #Date of Publication figures based on those available at 24 April 2024

Cash Rates



4.35% 3.60%

Mar 2024

Dec 2023

Mar 2023

Consumer Price Index Australian All Groups*



Mar 2024 **137.4**

+3.6%_{^YoY}



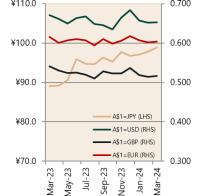
Dec 2023 136.1 +4.1%^yoy



Mar 2023 132.6 +7.0%^yoy

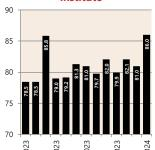
Interest Rates





Exchange Rates (per \$A)

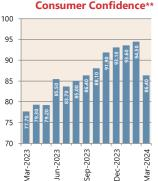
Westpac - Melbourne Institute



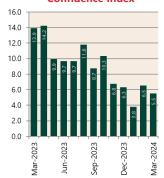
-ep-

Лау-

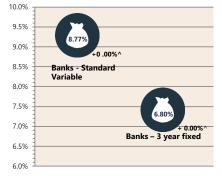
ANZ-Roy Morgan Australian Consumer Confidence**



NAB Business
Confidence Index**

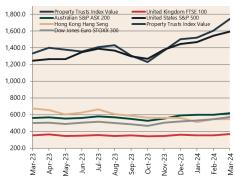


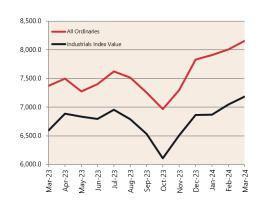
Housing Loan Lending Rates Indicator



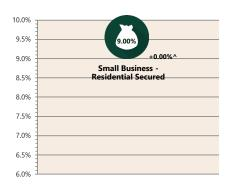
Share Prices and Indices

-No/ -ep-

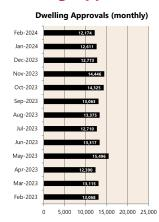




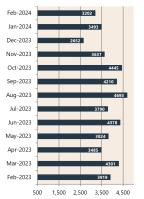
Business Loan Lending Rates Indicator



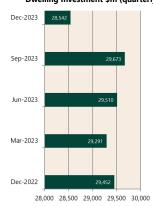
Private Sector Dwelling Approvals



Non-Residential Approvals \$m (monthly)



Dwelling Investment \$m (quarterly)



N.B. This data is compiled using publicly available publications which are produced in arrears to the current month.